




ATERIA	AL SCHEDULE - EXTERIOR		,	
Υ	MANUFACTURER	MATERIAL	COLOR	LOCATION
/ 1	CONSTRUCTION METAL PRODUCTS	STANDING SEAM METAL ROOF	REGAL RED (SEE AWNEX RED)	VACUUM CANOPY
1 2	CARLISLE SYNTEC SYSTEMS	PARAPET WALL COPING	DOVE GRAY A09	MAIN BUILDING
1 3	AWNEX	TRELLIS	RED (PMS 185C)	MAIN BUILDING
/ 4	CITADEL	INSULATED GLAZING INSERT	DOVE GRAY	MAIN BUILDING
3 1	SENERGY	PORTLAND CEMENT STUCCO ULTRA	DOVE GREY	MAIN BUILDING
3 1	TAYLOR CLAY PRODUCTS	FACE BRICK	322 GRAY	MAIN BUILDING
3 2	TAYLOR CLAY PRODUCTS	FACE BRICK	320 GRAY	MAIN BUILDING
) 1	ROLLING SERVICE DOOR	ROLL UP DOOR	CLEAR ANODIZED	MAIN BUILDING
L 1	KAWNEER	ALUM. CURTAIN WALL SYSTEM	CLEAR ANODIZED & 1" CLEAR INSUL GLASS	MAIN BUILDING
L 2	KAWNEER	ALUM. CURTAIN WALL SYSTEM	CLEAR ANODIZED & 1" SPANDREL GLASS	MAIN BUILDING
		LESE COLORS MAY NOT PRECISELY M SPRESTATION OF THE ACTUAL MATE	ATCH ACTUAL COLORS BUT ARE	A BASIC









M 1 CONSTRUCTION METAL PRODUCTS
SERIES 2000 STANDING SEAM METAL ROOF
COLOR: REGAL RED

M 2 CARLISLE SYNTEC SYSTEMS METAL SECURE EDGE 300 METAL COPING COLOR: DOVE GRAY A-09

M 3 AWNEX TRELLIS: PMS 185C RED

S 1 SENERGY PLATINUM CI CEMENT STUCCO ULTRA COLOR: DOVE GREY FINISH: FINE



B 1 FACE BRICK TAYLOR BRICK COLOR: 322 GRAY



B 2 SOLDIER COURSE & SILL BRICK TAYLOR BRICK COLOR: 320 GRAY