


~ ~ ~ ~ ~ ~ ~ ~ ~ ~ ~ ~ ~ ~ ~ ~ ~ ~ ~ ~	
~~~~~~~~~~~~~~~~~~~~~~~~~~~~~~~~~~~~~~~	4,730 SQ. FT.
GE ASSEMBLY SPACE	1620 SQ. FT. (15 sf/ PERSON = 108 PEOPLE, 1 SP. PER 4 PEOPLE)
	394 SQ. FT. (1 SPACE PER 300 SQ. FT)
	29 SPACES
BUILDING - RESTROOMS, LARGE ASSE	MBLY SPACE, OFFICE
· · · · · · · · · · · · · · · · · · ·	8,150 30. 47.
GEASSEMBLY SPACE	3,000SQ. FT. MAXIMUM (15 st/ PERSON = 200 PEOPLE)
PACE	
	50 SPACES (1 SPACE PER 4 PEOPLE)
$\Delta UT SPACE A 1$	
	540 SQ. FT. MAXIMUM
RED (SEE NOTE '9-b' BELOW)	
OUT SPACE &	
	540 SQ. FT. MAXIMUM
RĚD (SEĚ NOTĚ '9-6' BELOW) /1	
DUT SPACE CLARK	
	300 SQ. FT. MAXIMUM
RED (SEE NOTE '9-6' BELOW)	
FERENCE CENTER	70,059 SQ.FT.
min	10,059SQ. FT. / 2.69 ACRES (117,200 SQ. FT.) = 0.86
- yuu	MAXIMUM OF ONE STORY (PROPOSED BUILDINGS)
MIN. SETBACK	40FT.
MIN. SIDEYARD	20FT.
MIN. REARYARD	20FT.
<i></i>	
	93 SPÁCES
(()	45 SPACES $\left\{ \left\{ \begin{array}{c} \sqrt{3} \right\} \right\}$
	2 SPACES
	17-SPACES
	6.SPACES
E YEAR LEASE AGREEMENT 50	SPACES




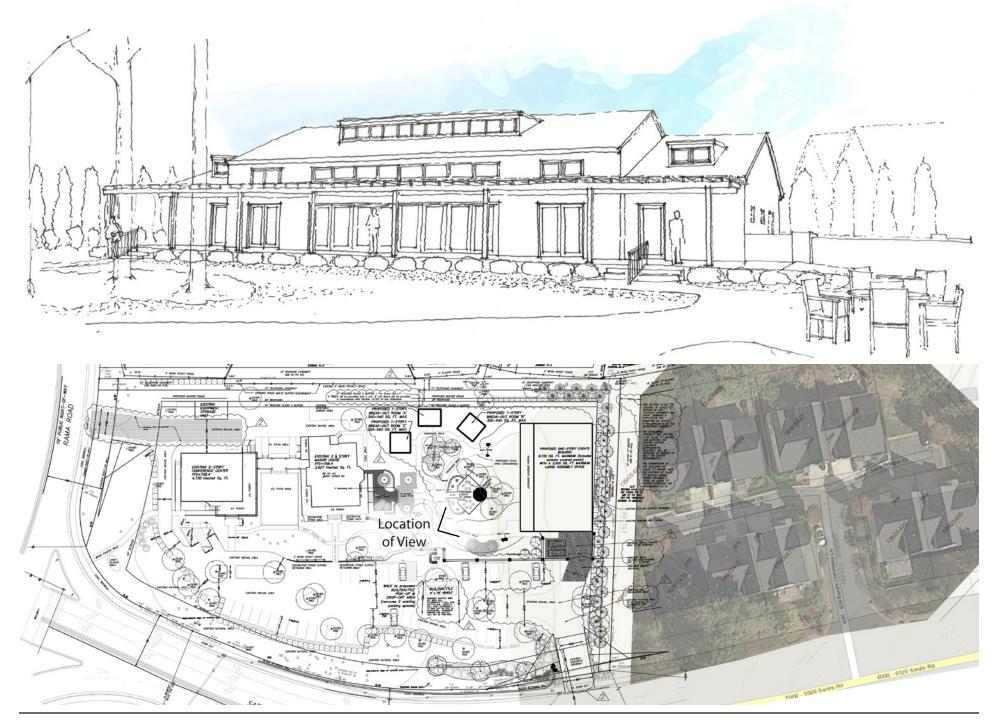


# **WHITEHEAD** MANOR RETREAT CENTER

FILE NO. CODE #	
PROJECT NUN	/BER
SUBMITTAL	
ISSUE DATE	
155UE DATE	SEP 20, 201
DRAWN	CHECKED
ECM	ECM
REV. 1 DATE	NOVEMBER 15, 2013
REV. 2 DATE	DECEMBER 23, 2013
REV. 3 DATE	BEGEMBER 20, 2015
	<b>JANUARY 23, 2014</b>
REV. 4 DATE	
REV. 5 DATE	
REV. 6 DATE	

## **PETITION NO. 2013-099** REZONING PLAN







Proposed Events Building at Whitehead Conference Center



January 14, 2014